Molex 43160-4305 PDF

深圳创唯电子有限公司

http://www.molex-connect.com



SABRE .125 (3.18) X .020 (0.51) FLAT BLADE SYSTEM WITH TPA

Receptacle Terminal	Male Tab Crimp Terminal
Series: <u>43375</u>	Series: <u>43178</u>

Receptacle Housing	Plug Housing
Series: <u>44441</u>	Series: <u>43680</u>

Sabre Web Page

			TABLE	OF CONT	ENTS TOC
REVISION:	ECR/ECN INFORMATION:	TITLE: PRODU	JCT SPECIFICATION	ON	SHEET No.
С	EC No: 620518 DATE:		125 (3.18) x .020 (,	1 of 14
DOCUMENT	NUMBER:	CREATED / REVISED BY:	CHECKED BY:	APPRO\	/ED BY:
PS	5-44441-9999	MKIPPER	MKIPPER		



Right Angle Header	Vertical Header
COOL	
Series: <u>43160</u>	Series: <u>43160</u>



Sabre Web Page

BLE	OF	CON	LEN.	TS TO	C

			IABLE	OF CONT	ENISIOC
REVISION:	ECR/ECN INFORMATION:	TITLE: PRODU	JCT SPECIFICATION	ON	SHEET No.
С	EC No: 620518 DATE:		125 (3.18) x .020 (ADE SYSTEM WITI	•	2 of 14
DOCUMENT NUMBER: CREATED / REVISED BY: CHECKED BY: APPROVE		/ED BY:			
PS	5-44441-9999	MKIPPER	MKIPPER		

PRODUCT SPECIFICATION

Table of Contents

1.0	SCOPE	4
2.0	PRODUCT DESCRIPTION	4
2.1	PRODUCT NAME AND SERIES NUMBER (S)	4
2.2	DIMENSIONS, MATERIALS, PLATING AND MARKINGS	5
2.3	SAFETY AGENCY APPROVALS	5
3.0	APPLICABLE DOCUMENTS AND SPECIFICATION	
3.1	MOLEX DOCUMENTS	
3.2	INDUSTRY DOCUMENTS	
4.0	ELECTRICAL PERFORMANCE RATINGS	
4.1	SAFETY AGENCY RATINGS	
4.2	CURRENT AND APPLICABLE WIRES	
4.3	TEMPERATURE	
4.4	DURABILITY	
5.0	QUALIFICATION	
6.0	PERFORMANCE	
6.1	ELECTRICAL PERFORMANCE	
6.2	MECHANICAL PERFORMANCE	
6.3	ENVIRONMENTAL PERFORMANCE	
7.0	TEST SEQUENCE GROUPS	
8.0	SOLDER INFORMATION	
8.1	SOLDER PROCESS TEMPERATURES	
9.0	PACKAGING	
10.0	CABLE TIE AND/ OR TWIST LOCATION	
11.0	POLARIZATION AND KEYING OPTIONS	14





国外深铁原国	IJ
	ī
STORY CONTRACTOR	ř
1824 . 🤰 1840	٠
2000 🐣 X 00	ì
F30+28(40)	G
网络沙漠 经基本	Ē

			IABLE	OF CONT	<u>ENISTOC</u>
REVISION:	ECR/ECN INFORMATION:	TITLE: PRODU	JCT SPECIFICATION	ON	SHEET No.
С	EC No: 620518 DATE:		125 (3.18) x .020 (0 NDE SYSTEM WITH	•	3 of 14
DOCUMENT	ΓNUMBER:	CREATED / REVISED BY:	CHECKED BY:	APPRO\	/ED BY:
PS	5-44441-9999	MKIPPER	MKIPPER		

Molex is a registered trademark of Molex, LLC in the United States of America and may be registered in other countries; all other trademarks listed herein belong to their respective owners.

PRODUCT SPECIFICATION

1.0 SCOPE

This Product Specification covers the 7.50 mm (.295 inch) centerline connector series with 18 to 14 AWG wire using crimp technology with tin plating.

2.0 PRODUCT DESCRIPTION

2.1 PRODUCT NAME AND SERIES NUMBER (S)

Description	Series Number
Receptacle Terminal	<u>43375-0001</u>
Receptacle Terminal, Large	<u>43375-1001</u>
Male Tab Crimp Terminal, Small	<u>43178-1002</u>
Male Tab Crimp Terminal, Large	<u>43178-2002</u>
Male Tab Crimp Terminal, Side by Side	<u>43178-3002</u>
Receptacle Housing, 2 Circuit	44441-1002, -2002, -3002
Receptacle Housing, 3 Circuit	44441-1003, -2003, -3003
Receptacle Housing, 4 Circuit	44441-1004, -2004, -3004
Receptacle Housing, 5 Circuit	44441-1005, -2005, -3005
Receptacle Housing, 6 Circuit	44441-1006, -2006, -3006
Receptacle Housing, 8 Circuit	44441-1008, -2008, -3008
Plug Housing, 2 Circuit	43680-1002, -2002, -3002
Plug Housing, 3 Circuit	43680-1003, -2003, -3003
Plug Housing, 4 Circuit	43680-1004, -2004, -3004
Plug Housing, 5 Circuit	43680-1005, -2005, -3005
Plug Housing, 6 Circuit	43680-1006, -2006, -3006
Right Angle Header, 2 Circuit	(See SDA-43160-***)
Right Angle Header, 3 Circuit	(See SDA-43160-****)
Right Angle Header, 4 Circuit	(See SDA-43160-****)
Right Angle Header, 5 Circuit	(See SDA-43160-****)
Right Angle Header, 6 Circuit	(See SDA-43160-***)
Right Angle Header, 8 Circuit	(See SDA-43160-****)
Vertical Header, 2 Circuit	(See SDA-43160-****)
Vertical Header, 3 Circuit	(See SDA-43160-****)
Vertical Header, 4 Circuit	(See SDA-43160-****)

Sabre Web Page

			IABLE	OF CONT	<u>ENISTOC</u>
REVISION:	ECR/ECN INFORMATION:	TITLE: PRODU	JCT SPECIFICATION	ON	SHEET No.
С	EC No: 620518 DATE:		125 (3.18) x .020 (0 NDE SYSTEM WITH	,	4 of 14
DOCUMENT	ΓNUMBER:	CREATED / REVISED BY:	CHECKED BY:	APPRO\	/ED BY:
PS	5-44441-9999	MKIPPER	MKIPPER		



Description	Series Number
Vertical Header, 5 Circuit	(See SDA-43160-****)
Vertical Header, 6 Circuit	(See SDA-43160-****)
Vertical Header, 8 Circuit	(See SDA-43160-****)

2.2 **DIMENSIONS, MATERIALS, PLATING AND MARKINGS**

Dimensions & Plating: See individual sales drawings.

Material: RoHS compliant materials*.

*Refer to the "Product Environmental Compliance" section in Molex.com to know the individual PN RoHS compliance status

SAFETY AGENCY APPROVALS 2.3

UL File #E29179 CSA File #LR19980

3.0 APPLICABLE DOCUMENTS AND SPECIFICATION

3.1 **MOLEX DOCUMENTS**

Sabre Plug & Receptacle Housings – Glow Wire Test summary TS-44441-001

Molex Quality Crimping Handbook Order No. 63800-0029

Molex Solderability Specification SMES-152

Molex Heat Resistance Specification AS-40000-5013

Molex Moisture Technical Advisory AS-45499-001

Molex Package Handling Specification 454990100-PK

ATS - Application Tooling Specification*

*Application Tooling Specification for terminals is not provided in this document. ATS for terminals can be available from respective terminal part number page in Molex.com

3.2 **INDUSTRY DOCUMENTS**

EIA-364-1000 CSA STD. C22.2 NO. 182.3-M1987



Sabre Web Page

TABLE OF CONTENTSTOC REVISION: ECR/ECN INFORMATION: TITLE: PRODUCT SPECIFICATION SABRE .125 (3.18) x .020 (0.51) EC No: 620518 DATE: FLAT BLADE SYSTEM WITH TPA

5 of **14**

SHEET No.

DOCUMENT NUMBER: CREATED / REVISED BY: CHECKED BY: APPROVED BY: PS-44441-9999 **MKIPPER MKIPPER**



4.0 ELECTRICAL PERFORMANCE RATINGS

4.1 SAFETY AGENCY RATINGS

600 Volts AC (RMS)

Series	Agency Voltage Rating (AC RMS or DC)			Agency Current Rating (Amps)		
Series	UL	CSA	IEC	UL	CSA	IEC
44441	600	600	N/A	32(2 poles)	34(2 poles)	N/A
43680	600	600	N/A	32(2 poles)	34(2 poles)	N/A
43160	N/A	600	N/A	N/A	16 (fully loaded)	N/A

4.2 CURRENT AND APPLICABLE WIRES

Circuit Size	Wire Gauge	Configuration	Current Rating (Amps)
	4.4		4.0
	14		18
2	16		13
	18		12
	14		16
4	16	Wire To Wire	14
	18		11
	14		16
6	16		13
	18		10
	14		18
2	16		15
	18		13
	14		16
6	16	Wire To Board	14
	18		11
	14		14
8	16		13
	18		11

NOTE: The current capacity is based on each circuit position being loaded with the given wire size, and the rated current applied. The capacity for other applications may be higher.

Sabre Web Page

PS-44441-9999

)

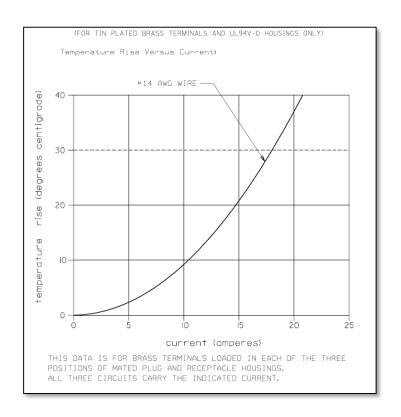
			IABLE	OF CONT	EN 13100
REVISION:	ECR/ECN INFORMATION:	TITLE: PRODI	JCT SPECIFICATION	ON	SHEET No.
_	EC No: 620518	SABRE .	125 (3.18) x .020 (0.51)	6 (44
C	DATE:	FLAT BLA	ADE SYSTEM WITI	H TPA	6 of 14
DOCUMENT	I NI IMBED:	CDEATED / DEVISED BV:	CHECKED BV:	\ DDP(\\	'ED BV:

DOCUMENT NUMBER: CREATED / REVISED BY: CHECKED BY: APPROVED BY:

MKIPPER

Molex is a registered trademark of Molex, LLC in the United States of America and may be registered in other countries; all other trademarks listed herein belong to their respective owners

PRODUCT SPECIFICATION



4.3 TEMPERATURE

Max. operating temperature range (including T-rise from applied current): - 40°C to + 105°C, based on EIA 364-1000 test sequence Group 1, thermal aging at 105°C for 240 hours.

Field temperatures and field life: Tested per EIA 364-1000 to meet field temperature of 65°C for 10 years life per table 8 in EIA-364-1000.

Nonoperating: - 40°C to + 105°C

4.4 DURABILITY

Tin plated: 25 mating cycles

As tested in accordance with EIA-364-1000 test method (see sec 6.2 of this specification). Durability per EIA-364-09

5.0 QUALIFICATION

Laboratory conditions and sample selection are in accordance with EIA-364-1000

Sabre Web Page



			TABLE	OF CONT	<u>ENTSTOC</u>		
REVISION:	ECR/ECN INFORMATION:	TITLE: PRODI	JCT SPECIFICATION	ON	SHEET No.		
•	EC No: 620518		125 (3.18) x .020 (_	7 (44		
ر	DATE:	FLAT BLA	NDE SYSTEM WITH	1 TPA	7 of 14		
	-						

DOCUMENT NUMBER: CREATED / REVISED BY: CHECKED BY: APPROVED BY:

PS-44441-9999 MKIPPER MKIPPER



6.0 **PERFORMANCE**

6.1 **ELECTRICAL PERFORMANCE**

ITEM	DESCRIPTION	TEST CONDITION	REQUIREMENT
1	Contact Resistance (Low Level)	Mate connectors: apply a maximum voltage of 20 mV and a current of 100 mA. (Measurement locations in Section 7.0)	30 milliohms MAXIMUM [initial]
2	Insulation Resistance	Unmate & unmount connectors: apply a voltage of 500 VDC between adjacent terminals and between terminals to ground.	1000 Megaohms MINIMUM
3	Dielectric Mate connectors: apply a voltage of 5000 Withstanding Voltage And between terminals to ground.		No breakdown; current leakage < 5 mA
4	Temperature Rise (via Current Cycling)	Mate connectors: measure the temperature rise at the rated current after 96 hours, Followed by 500 hours of current cycling (45 minutes ON and 15 minutes OFF per hour).	Temperature rise: +30°C MAXIMUM



Sabre Web Page

ELEMAN SAMOAN

歐洲總

			TABLE	OF CONT	ENTS TOC
REVISION:	ECR/ECN INFORMATION:	TITLE: PRODU	JCT SPECIFICATION	ON	SHEET No.
С	EC No: 620518 DATE:		125 (3.18) x .020 (ADE SYSTEM WITI	,	8 of 14
DOCUMEN	ΓNUMBER:	CREATED / REVISED BY:	CHECKED BY:	APPRO\	/ED BY:
l PS	S-44441-9999	MKIPPER	MKIPPER		

Molex is a registered trademark of Molex, LLC in the United States of America and may be registered in other countries; all other trademarks listed herein belong to their respective owners.



6.2 MECHANICAL PERFORMANCE

ITEM	DESCRIPTION	TEST CONDITION	REQUIREMENT
5	Connector Mate and Unmate Forces	Mate and unmate connector (male to female) at a rate of 25 ± 6 mm (1 ± 1/4 inch) per minute.	15.6 N (3.5 lbf) per circuit MAXIMUM insertion force & 2.2 N (.5 lbf) per circuit MINIMUM withdrawal force
6	Terminal Retention Force from Housing (Receptacle Terminal)	Axial pullout force on the terminal in the housing at a rate of 25 ± 6 mm (1 ± ¼ inch) per minute.	67 N (15 lbf) MINIMUM retention force w/ TPA not activated; 125 N (25 lbf) MINIMUM retention force w/ TPA activated
7	Terminal Retention Force from Housing (Male Tab Terminal)	Axial pullout force on the terminal in the housing at a rate of 25 ± 6 mm (1 ± ¼ inch) per minute.	67 N (15 lbf) MINIMUM retention force w/ TPA not activated; 100 N (22.5 lbf) MINIMUM retention force w/ TPA activated
8	Durability	Mate connectors up to 25 cycles at a maximum rate of 10 cycles per minute prior to Environmental Tests.	3 milliohms MAXIMUM (change from initial)
9	Vibration (Random)	Subject mated connectors to vibration with an amplitude of 1.52 mm (.060 inch) peak to peak; a sweep of 10-55-10 hertz in 1.0 min.; and a duration of 2.0 hours in the ±X,±Y,±Z axes.	5 milliohms MAXIMUM (change from initial) & Discontinuity < 1 microsecond
10	Shock (Mechanical)	Mate connectors and shock at 50 g's with ½ sine wave (11 milliseconds) shocks in the ±X,±Y,±Z axes (18 shocks total).	5 milliohms MAXIMUM (change from initial])
11	Wire Pullout Force (Axial)	Apply an axial pullout force on the wire at a rate of 25 ± 6 mm (1 ± ¼ inch).	14 AWG: 222 N (50 lbf) 16 AWG: 200 N (45 lbf) 18 AWG: 133 N (30 lbf) MINIMUM pullout force
12	Wire Pullout Force (Right Angle)	Apply a right angle pullout force on the wire at a rate of 25 ± 6 mm (1 ± 1/4 inch).	*** N (*** lbf) MINIMUM pullout force {Recommended minimum value: 75% of tensile strength of the wire}
13	Terminal Insertion Force (into Housing)	Apply an axial insertion force on the terminal at a rate of 25 ± 6 mm (1 ± ½ inch).	4.4 N (1.0 lbf) MAXIMUM insertion force

Sabre Web Page



			TABLE OF CONTE	=
REVISION:	ECR/ECN INFORMATION:	TITLE:	PRODUCT SPECIFICATION	,
•	EC No: 620518		SABRE .125 (3.18) x .020 (0.51)	
С	DATE:		FLAT BLADE SYSTEM WITH TPA	

9 of **14**

SHEET No.

DOCUMENT NUMBER: CREATED / REVISED BY: CHECKED BY: APPROVED BY:

PS-44441-9999 MKIPPER MKIPPER



6.3 ENVIRONMENTAL PERFORMANCE

ITEM	DESCRIPTION	TEST CONDITION	REQUIREMENT
14	Shock (Thermal)	Mate connectors; expose to 10 cycles of: Temperature °C Duration (Minutes) -40+0/-3 30 +105 +3/-0 30	3 milliohms MAXIMUM (change from initial); Visual: No Damage
15	Thermal Aging	Mate connectors; expose to: 240 hours at 105 ± 2°	5 milliohms MAXIMUM (change from initial); Visual: No Damage
16	Humidity (Steady State)	Mate connectors: expose to a temperature of 40 ± 2° C with a relative humidity of 90-95 % for 96 hours.	5 milliohms MAXIMUM (change from initial) & Dielectric Withstanding Voltage: No Breakdown at 500 VAC & Insulation Resistance: 1000 Megaohms MINIMUM &
17	Humidity (Cyclic)	Mate connectors: cycle per EIA-364-31: 24 cycles at temperature between 25 ± 3°C and 65 ± 3°C at 95 ± 5% relative humidity and 25 ± 3°C and -10 ± 3°C with humidity not controlled. Dwell time of 1.0 hour; ramp time of 0.5 hours.	Visual: No Damage 5 milliohms MAXIMUM (change from initial) & Dielectric Withstanding Voltage: No Breakdown at 500 VAC & Insulation Resistance: 1000 Megaohms MINIMUM & Visual: No Damage
18	Solderability	Solder time 3±0.5 seconds @ 230±5°C (A-43160-**** only)	Solder coverage: 95% MINIMUM (per SMES-152)
19	Salt Spray	Mate connectors: Duration: 48 hours exposure; Atmosphere: salt spray from a 5 % solution; Temperature: 35 +1/-2° C	10 milliohms MAXIMUM (change from initial) & Visual: No Damage
20	IR Process Soldering	Molex IR Profile	Dimensional: Conformance to Sales Drawing requirements; Visual: No Damage

Sabre Web Page

PS-44441-9999



			TABLE	OF CONT	<u>ENTSTOC</u>
REVISION:	ECR/ECN INFORMATION:	TITLE: PRODU	JCT SPECIFICATION	ON	SHEET No.
	EC No: 620518	SABRE .	125 (3.18) x .020 (0.51)	40 -444
	DATE:	FLAT BLA	ADE SYSTEM WITI	H TPA	10 of 14
DOCUMEN	T NUMBER:	CREATED / REVISED BY:	CHECKED BY:	APPROV	/ED BY:

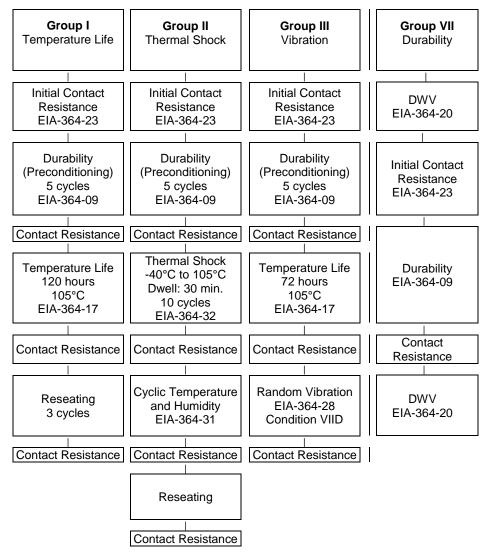
Molex is a registered trademark of Molex, LLC in the United States of America and may be registered in other countries; all other trademarks listed herein belong to their respective owners.

MKIPPER

PRODUCT SPECIFICATION

7.0 TEST SEQUENCE GROUPS

Reliability Test Sequences Per EIA-364-1000





Sabre Web Page

ECR/ECN INFORMATION:

EC No: 620518

REVISION:

TABLE OF CON	
PRODUCT SPECIFICATION	
SABRE .125 (3.18) x .020 (0.51)	

11 of **14**

ENTSTOC

SHEET No.

DATE: FLAT BLADE SYSTEM WITH TPA

DOCUMENT NUMBER: CREATED / REVISED BY: CHECKED BY: APPROVED BY:

PS-44441-9999 MKIPPER MKIPPER

TITLE:



Individual Tests

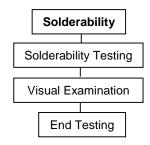
Connector Mating / Unmating Force

Terminal Insertion force

Terminal Retention force

Wire Pullout force (Axial)

Wire Pullout force (Right Angle)





Sabre Web Page

REVISION:

TABLE OF CONTENTSTOC **PRODUCT SPECIFICATION** SABRE .125 (3.18) x .020 (0.51) FLAT BLADE SYSTEM WITH TPA

12 of **14**

SHEET No.

DOCUMENT NUMBER:

DATE:

PS-44441-9999

EC No: 620518

ECR/ECN INFORMATION:

CREATED / REVISED BY: **MKIPPER**

TITLE:

CHECKED BY:

APPROVED BY:

MKIPPER



8.0 SOLDER INFORMATION

8.1 SOLDER PROCESS TEMPERATURES

Wave Solder: 235°C MAX


Molex Solderability Specification SMES-152 (Click Here)

9.0 PACKAGING

Parts shall be packaged to protect against damage during normal handling, transit and storage. Refer Molex.com specific part number webpage to get the exact packaging document for that item.

10.0 CABLE TIE AND/ OR TWIST LOCATION

Circuit Sizes	Dimension T Minimum
2	0.50" (12.7mm)
4-6	0.75" (19.1mm)
8	1.00" (25.4mm)



The "T" dimension defines a "free" length of wire, or a length of wire that is not subject to significant bias by external factors such as a wire tie, wire twisting, or other means of bending or deforming of the wires that repositions them from their natural relaxed state or location where they enter the housing. Wires are to be dressed in such a manner to allow the terminals to float freely in the pocket. This dimension is general recommendation and may need to be adjusted for different wire gauges and wire type and insulation thickness and insulation material.

<u>Sabre Web Page</u>

PS-44441-9999

REVISION: ECR/ECN INFORMATION: TITLE: PRODUCT SPECIFICATION SHEET No.

C EC No: 620518
DATE: SABRE .125 (3.18) x .020 (0.51)
FLAT BLADE SYSTEM WITH TPA

DOCUMENT NUMBER: CREATED / REVISED BY: CHECKED BY: APPROVED BY:

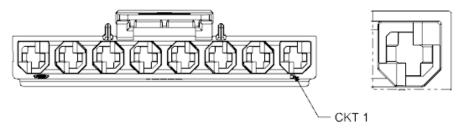
Molex is a registered trademark of Molex, LLC in the United States of America and may be registered in other countries; all other trademarks listed herein belong to their respective owners

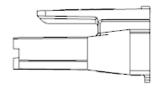
MKIPPER

PRODUCT SPECIFICATION

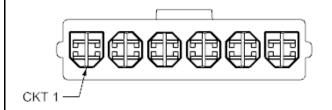
POLARIZATION AND KEYING OPTIONS

11.1 Receptacle Housing (Series: 44441)





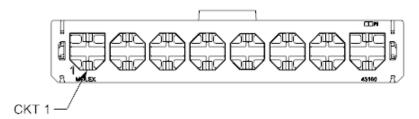
11.2 Plug Housing (Series: <u>43680</u>)







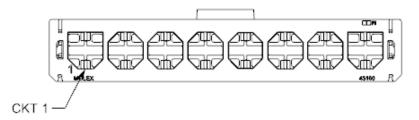
11.3 Right Angle Header (Series: 43160)







11.4 Vertical Header (Series: 43160)











SHEET No.

Sabre Web Page

TABLE OF CONTENTSTOO REVISION: ECR/ECN INFORMATION: TITLE: **PRODUCT SPECIFICATION** SABRE .125 (3.18) x .020 (0.51) EC No: 620518 DATE:

14 of 14 FLAT BLADE SYSTEM WITH TPA

CREATED / REVISED BY: DOCUMENT NUMBER: PS-44441-9999 **MKIPPER**

CHECKED BY: **MKIPPER**

APPROVED BY: